

October 19, 2022

Multi-Function Grid Edge Sensors and Computing Platform for Advanced Distribution Grids

Shikhar Pandey & Farnoosh Rahmatian

Outline

- About ComEd
- Varying needs
- Technologies and solutions for an evolving grid
- Advance sensors and grid edge computing
 - Serving multiple applications
- Example Enhanced Power Quality Monitoring
- Example Transients and travelling-wave event detection
- Data and Analytics Platform

ComEd, An Exelon Company

Our Company:

- One of six utilities owned by Exelon
- 6,400 employees
- Service territory: 11,428 square miles

Our Customers:


More than 4.1 million customers in northern Illinois including the city of Chicago

Our Grid:

- Peak Load: 23,753 MW (Summer)
- 553,800 distribution transformers
- 66,200 circuit miles of primary distribution
- 52% overhead, 48% underground in distribution
- 5,800 circuit miles of transmission
- 93% overhead, 7% underground in transmission
- Interconnected DER: 640 MW







One System with Varying Needs

Every circuit has unique customer needs and evolving load profiles **Rural Suburban**



Urban



Diverse Load Profiles



Technologies for Future Resilient Grid

- Sensors
 - Phasor Measurement Units
 - PQ Meters
 - Optical Sensors
 - SIMPLE
 - LiDar Sensors
 - Weather Station
- Distributed Energy Resources
 - Battery
 - PV
 - Electric Vehicle

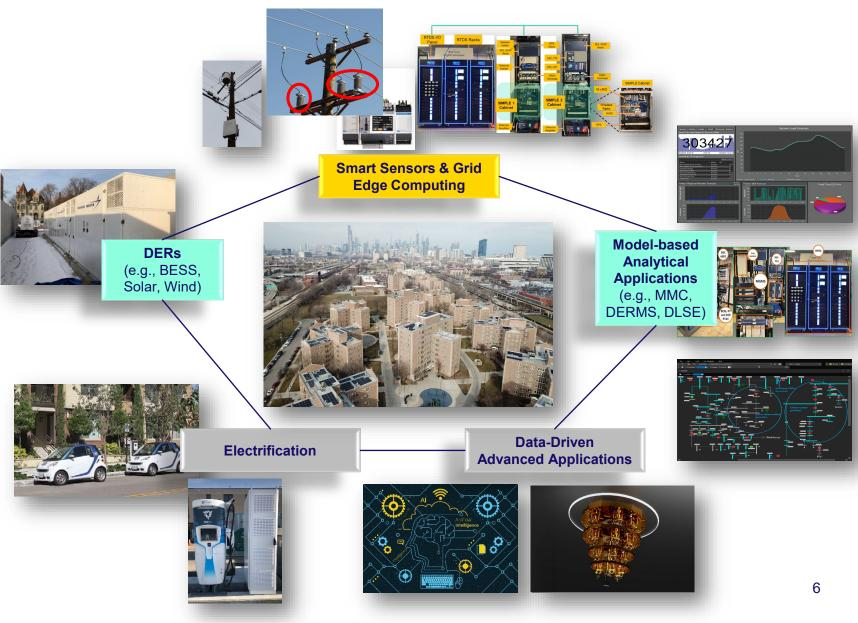
- Advanced Applications and Platforms
 - Distribution Linear State Estimator
 - DER Management Systems
 - Microgrid Management Systems
 - ADMS
 - Managed Charging
 - Demand Response Management System

Solutions for an Evolving Grid

DERs introduce significant complexity to grid planning and operation.

Sustaining the level of reliability and performance that customers expect requires advanced:

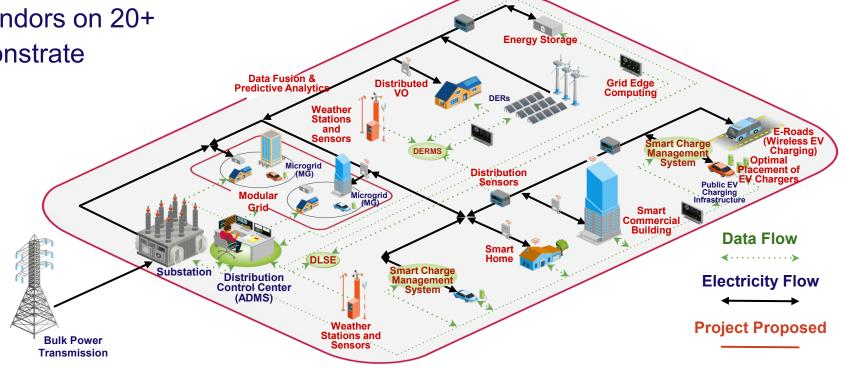
- Monitoring
- Protection
- Automation
- Controls
- Communications
- Software applications & analytics



Emerging Technology Demonstration for Future Grid

ComEd is preparing for the future by working with 50+ external collaborators including national labs, universities and vendors on 20+ DOE/NSF/DOD projects to demonstrate cutting-edge technologies for:


- Smart Sensors
- Synchrophasor applications
- DER coordination within community microgrids
- Behind-the-meter DER analysis
- Preventive maintenance
- Advanced state estimation
- AI-enabled Grid Control
- Cyber-security

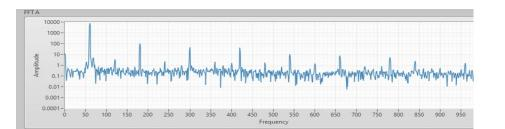



Example: Multi-function Grid Edge Sensors

Sensor signal processing and grid edge computation module, includes:

- MHz sampling
- PMU output
- IEC 61850 sampledvalued output (4.8 or 14.4 kHz)
- TW event detection function
- Low-voltage analog output

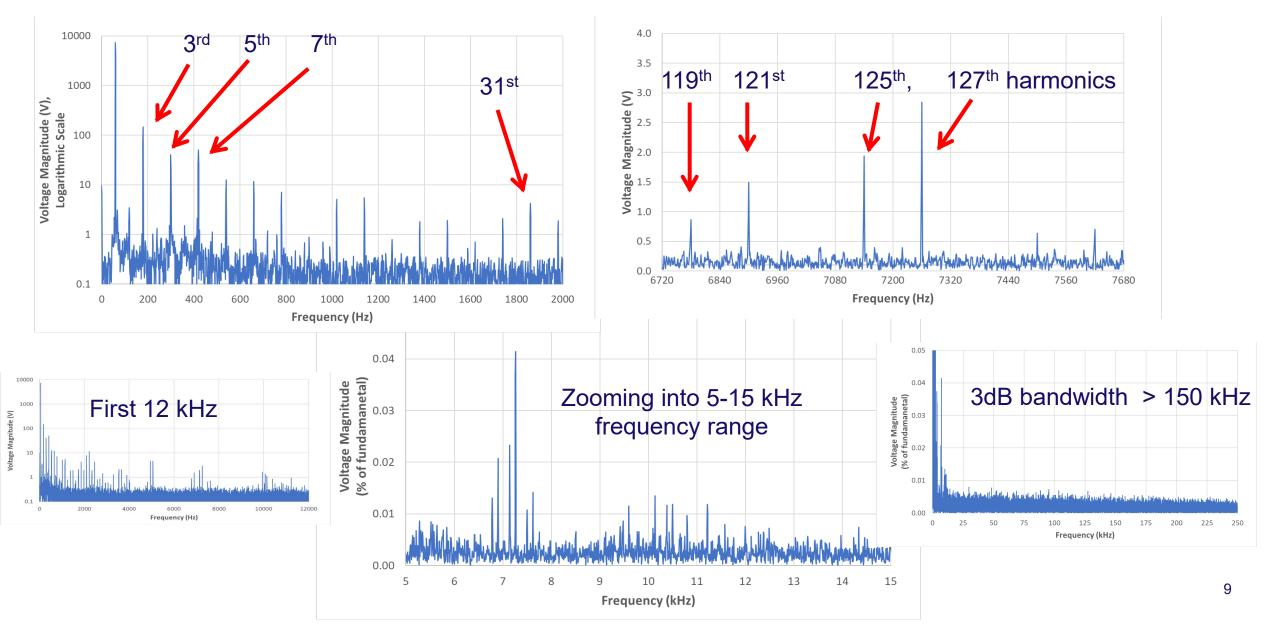






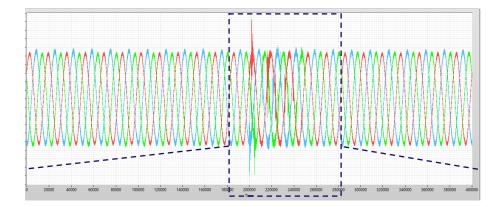
Wideband Optical Primary Sensors

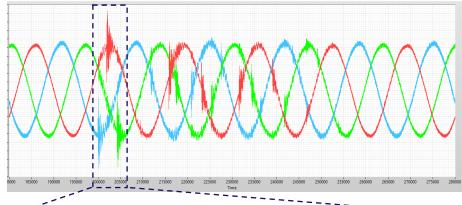
Sample Results – Beyond Harmonics



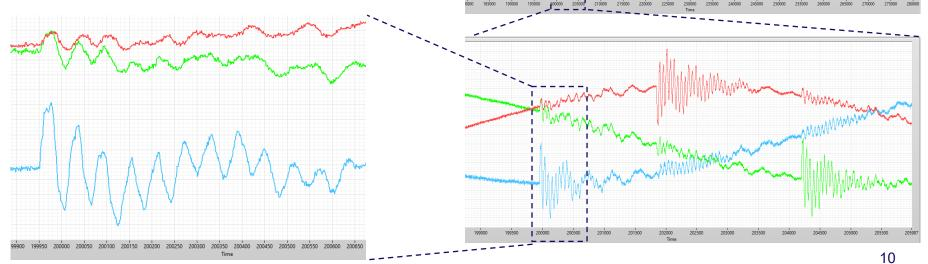
Sample Results – Transients and Travelling-Wave Reflections



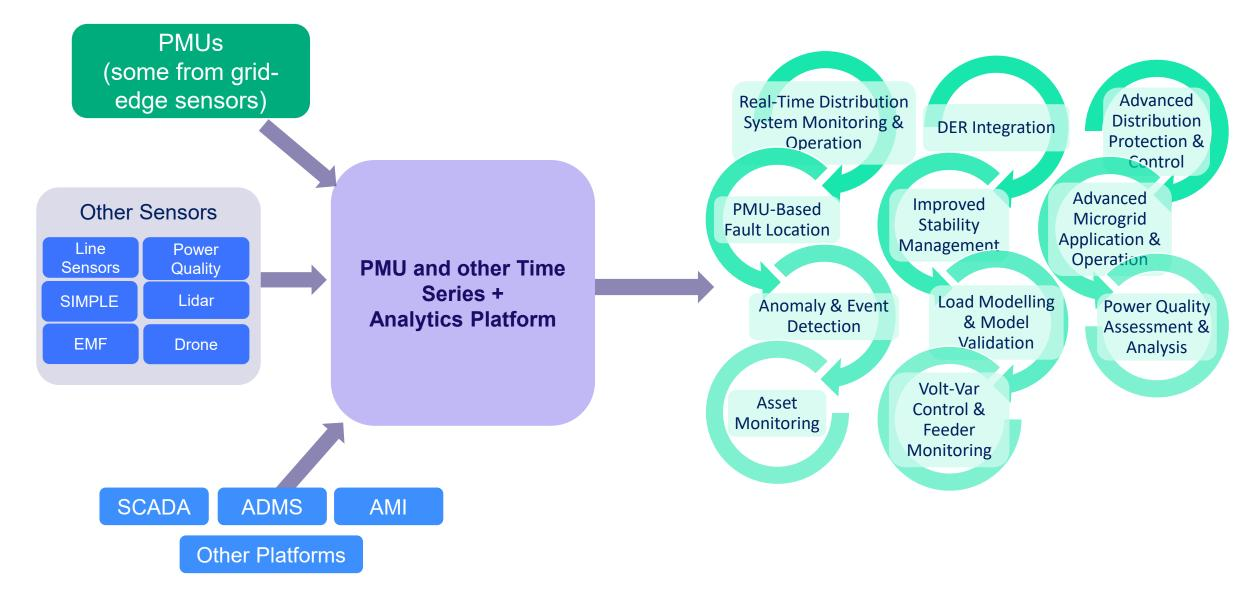




Waveform visibility down to 1 µs resolution



PMU Analytics and Application



Key Take-Aways

- Local (grid edge) high-resolution measurement and processing
 - Supporting multiple local high-speed or high-resolution applications
- Communicate compressed data (e.g., PMU, PQ, and triggered PoW data) to remote locations
 - Support wide area or slower applications
- All measurements are time-synchronized to 1 micro-second
 - Point on wave and transients at MHz and SV at 4.8 kHz, as well as PMU at 60 Hz, all are time sync-ed to 1 μs
- Serving multiple applications requires the sensor to be:
 - Non-intrusive the presence of the sensor doesn't affect the circuit/signal being measured
 - Safe use in high and medium voltage system (e.g., optical isolation)
 - Light and portable economical and easy to use
 - Linear accuracy over wide signal ranges (voltage or current)
 - Wide Bandwidth useable over wide frequency range



Thank you

